



2024 Keuring Booklet





Table of Contents

General Information

General Information	4
Breeding Directions	4
General requirements	5
Handlers/riders	5
Attire and equipment	6
Inspection Information	
Linear Traits and Scoring	7-9
Young Horse Classes: Foals, Weanlings and Two-Year-Olds	10
Studbook Inspections	10-1
Arena for Free movement and free jumping	12
Dressage Inspection, IBOP and DG Bar Cup	13-2
Jumper/Hunter Inspection, IBOP and Global Equine Sires Cup	21-2
Gelders Inspection, Riding IBOP and Driving IBOP	25-2
Harness Inspection, IBOP, KWPN Fine Harness Cup	29-37
Tables and Diagrams Conversion Table - Heights and Distances	4, 10
Predicates	6, 11
Diagrams and Tests Dressage IBOP and Tests, Dressage Arena Diagram.	12
Jumping IBOP Course, Free Jumping/GES Cup Arena	21-2
Gelders: Dressage, Jumping and Driving Tests	26-2
Harness: Arena Diagram and Individual Driving Test	34
Stallion Approval Procedures - Updates coming soon	
Prerequisites	
The Approval Process and Components	
Stallion Approvals Competition requirements	
Radiograph and Semen classifications	
Advice Keuring for Stallions two and older	
First round for Stallions three and older	
Second round for Stallions three and older	
Evaluations of offspring and Dam	
1 0	
Licensed Status and Performance testing	•••••

<u>Circuit 1</u> – August 22 – August 31, 2024 – <u>Entry due date is August 1, 2024</u> – Judges are Bart Henstra and Stan Creemers.

<u>Circuit 2</u> – September 16 – September 24, 2024 – <u>Entry due date is August 26, 2024</u> – Judges are Floor Dröge and Arie Hamoen.

Harness Horse Keurings – **Entry due date is August 6, 2024** – Judges are Viggon van
Beest and Wim Versteeg.

The Indiana Harness Keuring is also inspecting young Riding horses and Gelders horses this year!

Stallion for Approval or Advice: riding type stallions may be presented at any location of sufficient quality and able to accommodate stallions safely. New sites will be determined on a case-by-case basis. Harness stallions may be inspected at either Harness Horse Keurings.

Young horses (foals, yearlings and 2 YO's do not have to have DNA on file in order to be presented. However, any horse going for STB must have DNA on file.)

Keuring program: A keuring program will be available online.

The KWPN-NA reserves the right to:

- Limit Entries at any keuring.
- Cancel any Keuring where entries are insufficient.
- Amend the Class Schedule due to delays in travel or other unavoidable incidences.
- **Refuse Admittance** to anyone. Proper attire is required. No open-toed shoes are allowed for owners, handlers or spectators.

Please check with the KWPN-NA office or your keuring host for any schedule changes.

Entries will not be accepted without signed entry and liability release.

Handlers/riders/ring crew must sign release!

KWPN-NA	Phone:	859-225-5331
	Fax:	859-554-0366
4037 Iron Works Parkway Suite 140 Lexington, KY 40511	Email: Web:	office@KWPN-na.org www.KWPN-na.org



Sponsor Keuring Championships

Classes and Fees

Riding/Gelders Horses

Young Horse Inspections for Premiums

(For Foalbook, Register A & B young horses) Foals and Weanlings \$75

Yearlings \$75 Two-Year olds \$75

(including colts not for approval)

Geldings and Stallions (not for approval)

(For Foalbook, Register A & B geldings and stallions)
Inspection for Studbook and Ster \$100
Reg. B Inspection (ineligible for STB/Ster) \$75
Re-Evaluation for Ster \$75

Mares for Studbook, Ster and Keur

(For Foalbook, Register A, and Erkend Mares)
Foalbook and Register A mares \$200
Reg B Inspection (incligible for STB/Ster) \$100

Reg. B Inspection (ineligible for STB/Ster) \$100 Studbook Mare re-evaluation for Ster \$100 Keur Conformation class for Ster Mares \$50

Stallions (for licensing/approval)

(For Foalbook, Register A & B, and Erkend Studbook Stallions)
Advice Keuring for Stallions Two and Older \$150
Approval for KWPN Stallions Three and Older \$400
Approval for non-KWPN Stallions \$500
(Register B Stallions with explicit pedigree approval only)

Performance Classes

Riding Classes:

IBOP under-Saddle tests for riding/Gelders types	\$100
DG Bar Cup for Young Dressage Horses	\$50
Global Equine Sires Cup for Young Jumping Horses	\$50

Harness/Gelders Horses

Young Horse Inspections for Premiums

(For Foalbook, Register A & B young horses)

Foals and Weanlings \$75 Yearlings \$75 Two-Year olds \$75

(including colts not for approval)

Geldings/Stallions (not for licensing)

(For Foalbook, Register A & B geldings and stallions)

Inspection for Studbook and Ster \$100 Re-Evaluation for Ster \$75

Mares for Studbook, Ster and Keur

(For Foalbook, Register A & B, and Erkend Mares)

Foalbook and Register A mares \$200 Reg. B Mares with one outside parent \$200 Studbook Mare re-evaluation for Ster \$100

Stallions (for licensing)

(For Foalbook, Register A & B, and Erkend Studbook Stallions)

Advice Keuring for Stallions Two and Older \$150 Approval for KWPN Stallions Three and Older \$400 Approval for non-KWPN Stallions \$500

Performance Classes

Driving Classes:

IBOP Driving test \$100 KWPN Fine Harness Cup \$50

Requirements for Stallion Classes:

Stallions entering any of the Licensing/Approval/Advice classes must have pedigrees evaluated by the KWPN prior to signing up that year.

Stallions five and older must have a sport record evaluated by KWPN prior to keuring entry.

Stallion veterinary evaluations must be evaluated by KWPN within one month after the keuring.

Stallions entering Approval or Licensing classes must also sign up for the IBOP, unless they have a Grand Prix Record.

Non-KWPN stallions may be inspected for approval if registered with KWPN Erkend Studbook.

A \$400 premium is due to the KWPN-NA for any stallion that becomes Licensed.

Upon actual KWPN Approval a studbook entry fee is due to the KWPN. Please note fees change annually.

€505.00 for KWPN Harness and Gelders Type Stallions, €2,400.00 for KWPN Riding Type Stallions, €3,025.00 for non-KWPN Stallions.

General Information

Every year the KWPN-NA organizes and holds inspections throughout the U.S. and Canada.

Horses of all types are evaluated by a jury led by an inspector from the KWPN. Keurings offer classes for:

- Young Horses for Premiums
- Mares for Studbook, Ster, and Keur
- Geldings for Studbook and Ster
- Stallions for Linear Scoring and Ster
- · Stallions for Advice or Approval
- Performance for all types (IBOP, DG Bar Cup Dressage, Global Equine Sires Cup Free Jumping and Fine Harness

Iron Spring Farm sponsors the Keuring Championship Awards to award breeders of horses bred and born in North America. These awards recognize the Champion, Reserve Champion Foals, and Mature Horses and distribute prize money in each of the breeding directions: dressage, jumpers, hunters, harness, and gelders.

The following defects will prevent acceptance into the studbook:

- eye defects present at birth, small, missing or undeveloped eye
- noticeable over or underbite: cases where the cutting edge of the teeth don't touch
- abnormalities in the stifle or hock, particularly in combination with deviating build/stance of the hind leg
- uneven hoof shape
- significant deviation in movement

Classes are seperated according to breeding direction. Owners must designate a breeding direction when entering.

Foals, yearlings, and two-year olds must be KWPN registered as one of the following:

- KWPN Foalbook
- · Register A
- Register B

*Foals must be a minimum of four weeks old at the time of the keuring.

*Colts that have not completed their pedigree approval cannot enter the advice keuring. They may be premium graded with the other two-year olds. Adult Horses must be registered as:

- KWPN Foalbook, Studbook, Register A or B, Riding Type or Gelders
- Outside mares and stallions (with pedigree approval only!)

Stallions that have not completed their pedigree approval cannot be presented as a stallion prospect. They may be linear scored in the "Geldings and Stallions" class.

Adults horses must be a minimum of three years old. Mares and geldings must be a minimum of 158 cm (15.2 h); stallions must be a minimum of 160 cm (15.3 h).

Heigh	t Measuren	nents
Hands	inches	cm
15.0	60	152.40
15.1	61	154.94
15.2	62	157.48
15.3	63	160.02
16.0	64	162.56
16.1	65	165.10
16.2	66	167.64
16.3	67	170.18
17.0	68	172.72
17.1	69	175.26
17.2	70	177.80
17.3	71	180.34
	1 inch = 2.54	4 cm

Breeding Directions

Horses are inspected within their breeding direction unless otherwise specified on the entry form. Owners of horses designated as 'RP' must specify whether the horse to be evaluated as a Dressage, Jumper or Hunter type.

Choosing a breeding direction for Riding Type (RP) horses

Horses registered as RP must choose Dressage, Jumper or Hunter on the entry form.

RP horses already in the studbook but not yet Ster, can be re-presented for Ster in any of the riding type (RP) breeding directions.

RP Ster mares may be presented for Keur eligibility in the breeding direction that they perform a successful IBOP, or meet their sport requirements.

Changing Breeding Directions

Upon request of the owner and inconsultation with or at the advice of the jury, a horse can make a one-time only transfer to another breeding direction, without going under saddle. The horse must meet pedigree requirements for the new type.

Transfer to another RP type breeding direction for horses in the Studbook

After acceptance into the studbook as a Dressage, Jumper or Hunter type, it is possible to present a horse in another breeding direction AFTER the horse has proven itself under saddle either by passing an IBOP or EPTM (NL); or by earning a sport predicate in the new breeding direction.

Transfer to the GP breeding direction

If a riding horse or Harness type horse meets the criteria for the Gelders breeding direction with regard to pedigree, conformation and movement, the horse can be transferred to the Gelders direction upon consultation with the jury.

Transfer to the TP breeding direction

If one of the parents of a Gelders type horse is registered as a Harness horse, the owner can transfer the horse to the Harness direction after consultation with the jury. Riding type horses cannot transfer to the TP breeding direction.

General Requirements

Entrants must sign up ahead of time. Walk-ins on the day of the keuring are not allowed to participate!

The keuring information booklet, entry form and liability are available online and are mailed to all current members. The entry form and liability release must be completely filled out and sent to the KWPN-NA office by the deadline.

Liability Release owners, handlers, riders, and ring crew must all sign the KWPN-NA Liability Release.

Membership only current KWPN-NA Full or Lifetime members in good standing may enter horses in a keuring.

Ownership owners of horses presented at a keuring must:

- be the 'owner of record'; or
- have a transfer in progress; or
- have a lease agreement on file.

Costs usually consist of two parts:

- the class fees paid to the KWPN-NA.
- stabling and grounds fees paid to the keuring host.

Financial obligations to KWPN-NA and host must be met prior to the keuring.

Refunds (less a \$50 handling fee) may be given for a recent injury or illness **of a horse only** if a veterinary certificate is submitted within 30 days of the keuring. No refunds will be given for pregnancy, inability to load, shoeing problems or other non-veterinary causes. Late fees are nonrefundable.

Bridle Numbers each horse will get two bridle numbers, one for each side of the halter or bridle. The jury should be able to see the number from either side without having to walk around the horse. Numbers are not to be held by the handler. Numbers for foals may be worn by the dam.

Identification and Registration papers

registration papers for horses entering studbook inspection and IBOP classes can be mailed to the office with the entry form. Owners of all other horses must send their registration papers to the office prior to the keuring. A copy of the papers will be provided to the judges. A copy of the papers will be provided to the judges. The only exceptions are foals whose papers have not yet been issued.

All horses in the studbook inspection are measured. Colors and markings are checked against those on file and corrections noted. Horses will also be checked for genetic defects.

Branding/Rebranding

In accordance with the policies of the KWPN in the Netherlands, as of May 1, 2022, KWPN-NA horses will no longer be branded. Horses have not been branded in the Netherland since September 2000, and the KWPN has asked that we discontinue the practice in North America. If you have any questions or concerns, please reach out to the office.

Handlers/Riders

Handlers

Horses are presented by a handler and not more than one assistant. During free movement or free jumping, only the handler is allowed in the arena.

Foals and mares each need their own handler. Owners with multiple horses in a class must have sufficient people to accompany those horses into the ring for the walk-around and ribbon presentation.

Handler Attire

Anyone entering the ring must wear white: white trousers, white shirt and white running shoes. Amish handlers may wear blue instead.

The jury may excuse a horse if the handler or assistant is not correctly dressed.

Rider Attire

Riders must wear light breeches, a dark riding coat, a white shirt and tie, boots and a safety helmet. Incase of excessive heat and permission of the jury, a polo shirt may be substituted for shirt and coat.

Cell Phones/Smoking

Using cell phones or smoking is prohibited in the arena or cage.

Handlers and Riders

In-hand: One handler and one assistant are allowed.

Free movement/jumping: A handler only is allowed.

Whites (or blues): Handlers and assistants entering the ring must wear proper attire, see above.

Riders must wear a safety helmet.

Horses Immunizations

Horses participating in a keuring must be current on influenza and site vaccination/test requirements. Check with keuring hosts for specifics.

Shoes Riding and Gelders Horses:

Foals, yearlings, and two-year old fillies and geldings may not wear shoes. Shoes are recommended for two-year old colts in the advice keuring and all on all horses three and older. Shoes may be a maximum thickness of 8mm. Specialty shoes (e.g. studded), corrective shoes or pads are not allowed.

Harness Horses:

Harness horses two and older may wear shoes with a maximum thickness if 12mm and a maximum width of 25mm. Again, corrective shoes or pads are not allowed.

General Information

Predicates:

Ster

The ster predicate is awarded at studbook inspections to mares, geldings and stallions earn at least 70 points for conformation and 75 for movement or jumping.

IBOP

A predicate awarded to KWPN horses that pass the riding or driving IBOP test.

Keur

A predicate for mares with above average conformation that have also passed an IBOP or proven themselves in sport. The keur predicate overrides both the ster and IBOP predicates.

Elite

The elite predicate for keur mares that also earn the D-OC predicate (PROK accepted through the end of 2018). *TP mares still only need PROK*. This is the highest predicate a mare can earn for herself. The elite predicate overrides the ster, IBOP, and keur predicates.

D-OC

A predicate based on DNA evaluation for osteochondrosis.

PROK

A predicate awarded to horses that comply with the KWPN radiographic conditions.

Sport:

A predicate awarded to KWPN registered mares, NA geldings and stallions based on their own performance in sport at USEF, USDF, USEA, FEI, or EC recognized shows

*Dressage tests 2003 and later only.

Crown:

A KWPN-NA performance predicate awarded to stallions, mares and geldings that are ranked in the top 300 top-ranked dressage horses and jumping horses in the year's final WBFSH/FEI rankings.

Horse Attire

In-hand:

Riding type foals and yearlings are presented in brown or black show halters, Harness in white, and Gelders in either color depending on whether they are presented as a Riding or Harness type. A rope or leather lead should be used. The use of chains is strongly discouraged.

Riding type horses two and older are presented in a brown or black snaffle bridle, Harness in white and Gelders in either color depending on whether they are presented as a Riding or Harness type. Riding reins may be used with a bridle.

Leg protectors are not allowed during the in-hand presentation. During free movement and free jumping foreleg tendon protectors may be worn. *Wraps, bell boots and leg protection on hindlegs are not allowed at any time.* The jury reserves the right to request removal of any type of leg or foot protection.

Under-Saddle:

English saddle and a snaffle bridle – a simple, smooth-mouthed, metal or rubber snaffle with not more than two joints. Flash, figure eight or dropped nosebands are allowed; *double bridles are not allowed*. Martingales, auxiliary reins or other gadgets are not allowed. Boots on forelegs are allowed. *Wraps, bell boots and leg protection on hindlegs are not allowed*. The jury reserves the right to request removal of any type of leg or foot protection.

Artificial:

No artificial means of enhancing conformation or movement are allowed. The use of an artificial hair piece in the tail or mane is acceptable.

Drug Testing

No drugs of any type are allowed. All horses are subject to drug testing at the discretion of the jury. **All stallions presented for approval will be drug tested at the owner's expensel**

Safety

The jury has the right to remove or eliminate any horse that they feel may contribute to an unsafe situation.

Injury/Veterinary Disclosure

A mare whose movement is irregular because of an injury may be presented and entered into the studbook with a veterinarian's statement that the irregularity is due to an injury and not a hereditary condition. The mare must be able to walk and trot in-hand but cannot participate in free movement or jumping. Therefore, she cannot earn the ster predicate. All corrective or cosmetic treatments must be disclosed in writing.

Whips and Other Aids

A plain whip (nothing tied to the end) and the use of a small box rattler are the only aids allowed. If the jury feels that a horse is negatively affected, the handler may be requested to go around again without aids.

Register A and Horses from Erkend Studbooks

Horses with register A papers and mares from an erkend studbook can be presented for Studbook and Ster. After completing possible additional requirements these mares can be presented for Keur and Elite (PROK or DJD/Navicular AND D-OC, and/or performance requirements their Sires have not met). If the additional requirements have not been met prior to the keuring, they will not be eligible to receive Keur or Elite predicates. If you have a question about a particular mare please contact the office for further information. TP mares will still require PROK.

Linear Scoring Traits

Linear Scoring

Linear scoring provides useful information for the horse and is helpful in making breeding selections. It is done primarily during the hard surface presentation. Each individual horse is compared to the average KWPN horse on all characteristics included in the breeding standard. This has nothing to do with appreciation of the horse, but is only limited to strict observation and description of conformation and movement characteristics. The lower beam includes a large number of conformation and movement characteristics that provide a detailed description of the horse. Traits are described through nine check boxes representing the degrees between the two extremes. The middle three boxes represent the average of a trait, the three boxes to the left and right represent clear evidence of a trait in the horse. The more extreme a trait, the more to the outside it will be. Additional boxes may be marked or comments may be made if needed. The upper beam is the evaluation of the horse as a whole and follows after all individual characteristics have been observed and described. It consists of scores for the conformation and movement/jumping. Scoring is on a scale of 40 to 100 points, in increments of five. After inspectors have marked the horse's traits on the linear score sheet, they can determine scores.



Dressage horses are scored on conformation and movement. The score for movement is the average of scores for the walk, trot, canter, and self-carriage.

Jumping and Hunter Horses are scored on conformation, movement, and jumping. The jumping score is the average of the canter, reflexes, technique and scope.

Scores for the walk and the trot do not count toward the jumping score but must average at least 50 points for a horse to be accepted in the studbook and at least 60 for the ster predicate.

Harness Horses are scored on conformation and movement. The score for movement has two components: a total score and individual scores for the walk, trot, Maneuverability and Obedience.

IBOP Performance Test

The IBOP (Individual Suitability Test for Horses) is a riding or driving test designed to gain insight into the natural talent for sport. Horses have their own rider or driver. The IBOP is open to horses aged 32 months and older. Horses are eligible to perform one IBOP per year.

Upon entering an IBOP in a certain breeding direction, horses are committed to that breeding direction for that year. It is possible to do an IBOP in another breeding direction in a following year.

When signing the horse up, please name the rider for scheduling purposes.

Evaluation Process

In the IBOP test, horses are evaluated on gaits as well as type-specific traits.

A maximum of 100 points is possible, with 75 points required to pass the test.

Re-Present for Ster and Keur

Re-Evaluation for Ster: If a horse was accepted into the studbook but it is not ster, it may be represented if the owner feels the horse has changed sufficiently to make ster possible, or it can be presented in another breeding direction after first passing an IBOP in that new breeding direction.

Ster Eligible: If a horse receives 70 points for conformation but not the required 75 points for movement or jumping, the horse can come back for an IBOP in that same breeding direction. If the horse passes the IBOP, it will be awarded with the Ster predicate.

After passing the IBOP and receiving the ster predicate as described above, mares may also be presented for keur conformation at that same keuring.

Keur Conformation: If not keur eligible at her studbook inspection, a mare may be represented in-hand for keur conformation in a subsequent year. The jury evaluates what they see at that moment and results are not directly relatable to scores from the studbook inspection. To become keur, eligible mares must complete the predicate by passing an IBOP or having a sufficient sport record.

Scoring the IBOP

Scoring is on a scale of 0 to 10.

- 0 Not Executed
- 1 Very Bad
- 2 Bad
- 3 Fairly Bad
- 4 Clearly Insufficient
- 5 Insufficient
- 6 Sufficient
- 7 More Than Sufficient
- 8 Good
- 9 Very Good
- 10 Excellent

Linear Scoring Traits

The linear scoresheet consists of a lower and upper beam.

The lower beam contains conformation, movement and jumping components divided into 28 characteristics for dressage horses, 36 for jumpers and 24 for harness horses. By filling in circles 'a' through 'i' the jury passes on information to owners as to whether a certain characteristic is average (e-f range) or leans more toward one extreme or the other. The upper beam gives an evaluation for conformation and movement of the horse on a scale from 40 to 100 points in 5point increments. The upper beam for movement consists of the scores for walk, trot, canter and self-carriage for dressage; canter, reflexes, technique and scope for jumping; and movement and overall impression for harness.

In 2015 three additional traits (7a, 15a and 26a) were added for all Riding Type horses. Also, the degree of unevenness in the feet will now be described through three gradients.

Upper Beam Conformation (all)

- 1. Body: shape (rectangular-square) A horse is rectangular when the length (from point of the shoulder to the point of the buttock) is greater than the height. Horses need rectangular conformation in order to be athletic and elastic. A horse is square when the length of the horse is equal to the height of the withers.
- **2. Body: direction (uphill–downhill)** the direction of the body as compared to the horizontal. A horse is harder to collect when built on the forehand(downhill).
- 3. Head-neck connection (light-heavy) this trait is actually divided in two; the length of the poll and of the throatlatch. Light: a long poll, light throatlatch and small distance between the top and bottom of the neck. Heavy: a short poll, a heavy throatlatch and a larger distance between the top and bottom of the neck. A lighter connection is desirable for acceptance of the bit.
- **4. Length of neck (long-short)** the distance from the poll to the peak of the withers (relative to the rest of the topline)

the angle the neck makes with the horizontal when the horse stands naturally. Dressage horses need a more

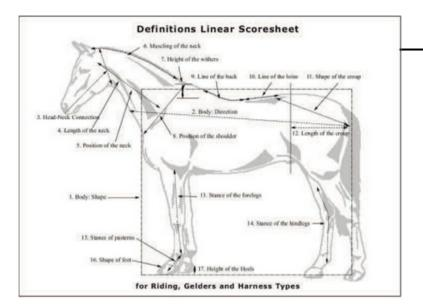
Position of neck (vertical-horizontal)

vertical neck position for easy selfcarriage and uphill balance. Jumpers need a more horizontal position of the neck to collect themselves just before and during the take-off.

- **6. Muscling of neck (heavy-poor)** the measure of muscling in the neck, especially in the topline. Heavy: slight cresting of a thick neck. A rounded topline is a matter of muscling. Poor: thin neck, often with weak connection of topline into the withers.
- 7. Height of withers (high-flat) the height of the withers as measured between two horizontal lines: one through peak of the withers, the other through the base of the withers. The height of the withers is important for good saddle placement.
- **7a. Length of Withers (long–short)** the length of the withers as measured by the horizontal distance between the highest point and the lowest point of the withers.
- **8. Position of the shoulder(sloping–straight)** the angle of the shoulder with the horizontal.
- **9. Line of the back (roached-weak)** the course of the topline between the withers and loins. A smooth, well-muscled topline enables the horse to move with good use of the back.
- 10. Line of the loins (roached—weak) the course of the topline from the back to the croup. Strong muscling is needed to stretch the back and hindquarters during the second phase of the jump.
- 11. Shape of croup (sloping—flat) the angle from the point of the hip to the point of the buttock. Too much slope hinders flexibility of the pelvis needed for collection, especially in piaffe and passage.
- **12.** Length of croup (long–short) the length from the point of the hip to the point of the buttock. The length is important for proportional conformation: the forehand, middle and hindquarters should form equal sections.

- 13. Stance of forelegs (over at the kneeback at the knee) the angle made by lines drawn through the forearm and cannon, as seen from the side. The stance of the forelegs should be straight to insure durability.
- 14. Stance of hindlegs (sickle hockedstraight) the angle made by lines drawn through the gaskin and cannon, as seen from the side. The hock angle should be approximately 150 degrees.
- **15. Stance of pasterns (weak—upright)** the angle made by the pasterns of the forelegs and the ground. A pastern that is too short and/or upright is more susceptible to concussive injury; a pastern that is long and too sloped ('soft' or 'weak') is more easily strained.
- **15a.** Stance of the Hind Pasterns (weak-upright) the angle made by the pasterns of the hindlegs and the ground.
- 16. Shape of feet (wide–narrow) the relation between the coronet band and the carrying surface viewed from the font. Note: with unequal hooves, the narrow hoof is considered to be abnormal. The horse's feet should be large and symmetrical.
- 17. Heels (high-low) the height of the heels of the front hooves, measured between the ground and the coronet band. The heels are responsible for a correct position of foot and pastern. Heels that are broad and moderately high are best for soundness.
- **18. Quality of legs (lean-blurred**) the extent to which the hindlegs are free from blemish or swelling. Lean legs show soundness and general quality.
- 19. Substance of legs (heavy—fine) the circumference of the leg, including the size of the joints, relative to the size of the horse's body. A horse needs well—developed bones, joints and tendons in order to be durable. (This trait is not scored in harness horses.)

Upper Beam – Conformation– A total score for the horse's conformation.



Upper Beam Movement for Dressage, Jumping, Hunter and Gelders breeding direction

- **20.** Walk: length of stride (long-short) the length of the stride.
- 21. Walk: correctness (toed in—toed out) the walk evaluated from the front. When the hooves turn in from the fetlock, they are considered to be 'toed—in.' When the hooves turn out from the fetlock, they are 'toed—out.'
- **22. Trot: length of stride (long–short)** the length of the stride.
- **23. Trot: elasticity (elastic-stiff)** the measure of elasticity with which the movement flows through the body and is then absorbed by the legs. (Also suppleness).
- **24. Trot: impulsion (powerful—weak)** the measure in which the horse pushes off the ground with the hindlegs.
- **25. Trot: balance (carrying–pushing)** the combination of body position and the measure in which the hind leg carries.
- **26. Canter: length of stride (long–short)** the length of the stride.
- **26a. Canter: Suppleness (supple-stiff)** the measure of elasticity with which the movement flows through the body and is then absorbed by the legs.

- **27. Canter: impulsion (powerful—weak)** the measure in which the horse pushes off the ground with the hind legs.
- **28.** Canter: balance (carrying–pushing) the combination of body position and the measure in which the hindleg carries. *Upper Beam Movement*

Dressage: movement consists of separate evaluations of the walk, trot, canter and self carriage of the horse. The overall evaluation consists of the average of the walk, trot, canter and self-carriage.

Jumper and Hunter: horses will receive a score for walk and trot, but they do not count in the overall score.

Jumping Characteristics

- **29.** Take off: direction (upward–forward) the measure in which the horse is able to elevate the withers.
- **30. Take off: quickness (quick-slow)** the time between when the forelegs and the hindlegs hit the ground and the moment when the horse leaves the ground in the last canter stride before the jump.
- **31. Technique: foreleg (bent–stretched)** the measure in which the shoulder bends, in combination with the upper arm, forearm and the cannon 'tuck.'

- **32. Technique: back (rounded-hollow)** the measure in which the neck and back follow the arc over the jump; 'bascule.'
- **33. Technique: haunches (open–fixed)** the measure in which the angles of the haunches are able to open during the second phase of the jump.
- **34.** Scope (much–little) the ability of the horse to jump upward with power while at the same time developing a forward direction.
- **35. Elasticity (supple–stiff)** the measure of fluidity in which the entire jump (including the landing) flows because of elasticity in the body.
- **36.** Care (careful—not careful) the natural ability of the horse to jump without mistakes; the horse's desire not to knock down a rail.

Upper Beam – Jumping Jumping consists of separate evaluations of the canter, reflexes, technique and scope of the horse. The overall evaluation for jumping is the average of the canter, reflexes, technique and scope.

- **Upper Beam Movement Harness**19. Walk: length of stride (long-short) the length of the stride.
- 20. Walk: correctness (toed in-toed out) the walk is evaluated from the front. When the hooves turn in from the fetlock they are considered to be toed-in. When the hooves turn out from the fetlock they are toed-out.
- **21. Trot: self-carriage (much-little)** the combination of body position and the measure in which the hindleg carries.
- **22. Trot: suspension (long-short)** the duration the horse is suspended above the ground with each powerful stride.
- **23.** Trot: action of the forelegs (high–low) the measure in which the horse lifts the fore arm to the horizontal.
- **24. Trot: use of hindleg** the measure in which the horse pushes off with the hindleg.

Upper Beam – Harness Movement The total score for the horse's movement.

Inspection Classes

Foals, Yearlings and Two-Year-Olds

First young horses in a class are individually stood up before the jury. Second, they are walked and then trotted clockwise around the arena. Third, they again stand up before the jury, facing the other direction.

After all horses in a class are evaluated, all comeback as a group for the walkaround. The jury will place horses, present premiums and give commentary. There are no scoresheets for young horses other than for colts in the advice keuring.

Premiums for Young Horses

1st Premium: exceeds breed standard. It is equal to ster status in the studbook inspection.

2nd Premium: Meets breed standard. Some minor faults or lack of quality in type, conformation, and/or movement. It is equal to studbook status.

Elimination: Horses may be eliminated or excused if their conformation or movement precludes them from a first or second premium.

Foals

Birth declarations must be on file with the KWPN-NA office prior to entering and DNA parentage verification must be completed prior to the start of the keuring. Embryo transfer foals & twins should be marked as such on the entry form.

Foals must be a minimum of four weeks old at the time of the keuring. Foals should be familiar with the halter, be able to walk properly on a lead and be easily caught. Clipping the whiskers around nose and eyes as well as the body is discouraged. Clipping the pastern cavities is functional, because enables the jury to better judge the pastern stance. Manes should be braided.

Weanling

The KWPN prefers to see foals at the side of the dam, not weaned. Weaned foals are shown in-hand & free movement.

Yearlings

Yearlings are shown in-hand & free movement. Fillies, colts and geldings are in the same class according to breeding direction.

Two-Year-Olds

Two-year-old colts, fillies and geldings in the premium grading class are shown as the yearlings above. Two-year-old colts in the advice keuring are presented as stallion prospects. They must first undergo a pedigree evaluation and will be linear scored, including free movement or jumping.

This class is meant to advise owners on whether or not to pursue stallion approval. Owners receive a written evaluation with recommendations or conditions that should be met. The owner is free to present the horse even if the advice is negative at that particular time.

Note: Colts that have not completed their pedigree approval cannot enter the advice keuring, but may be premium graded with the other two-year-olds.

Conversion Tables			
Ap	proximate	Distances	
70 cm 75 cm	2'3" 2'6"	6.0 m	19'3" 21'
85 cm	2'9"	6.6 M	21'8"
90 cm	3'0"	7.10 m	23'4"
100 cm	3'3"	7.65 m	25
110 cm	3'6"	13.4 m	44'
115 cm	3'9"	15.0 m	50'
120 cm	3"11"	20.0 m	65'6"
130 cm	4'3"	21.0 m	69'
135 cm	4'5"	40.0 m	131'
140 cm	4'7"	60.0 m	197
150 cm	4'11"		

Studbook Inspections

Riding and Gelders horses are evaluated on conformation and free-movement and/or jumping talent. Harness horses are evaluated on conformation and inhand movement.

The basic studbook inspection consists of four elements:

A) Measuring, Markings, and Defects

Each horse is individually measured to make sure it meets the height requirements, markings are checked against those on the registration papers, mouth and feet are checked for genetic defects.

B) Hard Surface

Each horse is individually walked and trotted in-hand on the hard surface as follows

- 1. Enter the ring and line up in front of the jury. The horse should stand with the weight evenly distributed over all four feet with all four legs visible to the judges. next, the jury will ask you to
- 2. Walk the horse away from and then back toward the jury in a straight line for approximately 20–30 meters,
- 3. Trot the horse away from and back toward the jury in an unhurried tempo over at least a 30-meterdistance.
- 4. Again, stand the horse up in front of the jury, this time facing the other direction. This procedure allows the judges to evaluate both sides without disturbing the horse by walking around them.

C) Free Movement/Jumping

For this phase, the horse goes to the indoor arena or cage to show off its movement. Jumpers and hunters will also show their jumping ability. (At this time, horses may wear protective boots on the forelegs.)

After entering the arena, horses should be walked around the perimeter to familiarize them with the surroundings. The judges will signal when the horse is to be let loose, tracking to the right. When the jury has seen sufficient movement, the horse will be caught and walked around the ring and again standing front of the jury. The jury will comment on the horse, after which it will leave the ring.

Dressage:

the jury will evaluate the walk, trot and canter in both directions.

Jumper and Hunter:

the jury will first evaluate the trot and canter in both directions. Next, they will evaluate the horse as it goes through a line of three jumps.

#1 is a vertical placed six meters from the short side of the ring, with a trotting pole before it.

#2 is another vertical placed 6.60 meters after the first

#3 is placed 7.10 - 7.65 meters after the second. Initially it is a vertical and is later expanded into an oxer, the height of which depends on the age of the horse.

Harness horses are shown in-hand only. **D) Walk Around**

After all horses in a group have completed their individual presentations they will come back as a group for a final walk-around, placing, presentation of ribbons and commentary from the jury. RP and GP ster mares will come back later to be evaluated for keur conformation. TP mares are automatically eligible for keur with their ster rating.

Scoresheets and Branding

Scoresheets provide owners with an overview of their horse's linear scoring and are usually handed out after the classes are over. Branding is no longer allowed.

These two predicates may also be awarded posthumously.

Preferent:

A preferent mare is one that produced at least three offspring that have earned the ster, keur or elite predicate; **or** a son that was selected for the second round of the KWPN Stallion Show (or better); **or** a son approved with a KWPN erkend studbook.

Prestatie:

A Prestatie mare is one that produced at a maximum of three offspring that together have a minimum of five points in sport according to the below chart. The predicate indicates the degree with which a mare passes on a talent for sport.

Performance in two disciplines by a single offspring both count toward the prestatie predicate according to the point system. In the case of multipleperformances in the same discipline, only the higher one willcount

discipline, only the higher one willcount		
Sport Performance • Completed stallionperformancetest ¹ 1		Points
Completed stallion performance testa	nd is approved ¹	2
. IBOP earning the minimumpointsfor	prestatie ²	1
 Dressage* competition at Z1+1 	(one point at L3t1 or higher)3	1
 Dressage* competition at Z2+1 	(one point at L3t2 or higher)3	2
 Dressage* competition atgrand Prix 		3
 Jumping competition M+5 	(5 points at Level 5 or higher)3	1
 Jumping competition Z+1 	(1 point at Level 5 orhigher)3	2
 Jumping competition at grand Prix 		3
 Combined training M+5 	(5 points at training Level or higher)	1
 Combined training Z+1 	(1 point at Preliminary Level or higher	r)32
 Combined Driving at international level 	el, participating in all components	1
¹ Performance test – A son that has toll Performance test in Holland or in north		N
² IBOP requirements for Prestatie pred	icate – each offspring that meets one of	of the

² **IBOP requirements for Prestatie predicate** – each offspring that meets one of the following criteria can earn 1 point.

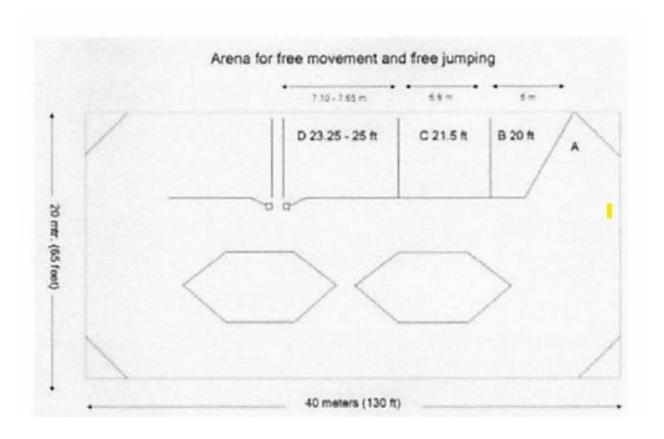
thru 1994 90 points, gaits average of 9
 90 points, jumping 9, min. gaits average of 6
 1995–2005: 45 points for jumping 45 points for dressage, basic gaits minimum of 7
 85 points overall, basic gaits minimum of 6

2006 and later:80points

3 Sport requirements for Prestatie predicate

- Z1 dressage = L3t1; Z2 dressage = L3t2
- M jumping (1.20m) = (3'11") Jumper: Level 5 or Hunter: Second year green
- Z jumping ((1.30m) = (4'3") Jumper Level 6or Hunter: regular WorkingHunter
- M cross country (1.20m) = traininglevel(3'11")
- Z cross country(1.30m)= Preliminarylevel(4'3")
- * Dressage tests 2003 and later only.

Arena for Free Movement and Free Jumping



Dressage Horse Inspection

	Height	Conformation	Movement Walk • trot • Canter • Self-carriage
Studbook	158	Minimum50	Minimum average of 50
Ster	160	Minimum70	Minimum average of 75

Horses are shown as described in "Studbook inspection" on page 10.

Exemption from Free Movement

A horse may be excused from free movement if the horse has:

- passed a dressage IBOP or EPTM (NL only). Movement scores consist of the scores for gaits and 'carriage and balance from the IBOP or EPTM.
- a sport predicate in dressage. There will be no upper beam score for movement.

Keur Eligible

Ster mares return to the ring and 1) walk around as a group, 2) be shown in-hand one at a time at the walk and trot, and 3) return as a group for results.

Keur Predicate

- Mare must have keur conformation as a dressage horse and
- IBOP with a minimum score of 75 or
- Minimum of 1 point at Z1 (L3t1) dressage or 5 points at M (training) eventing with no more than 10 penalty points.

Dressage IBOP For Gelders IBOP, see page 18.

Arena size: the dressage IBOP is performed in a *small (20 x 60 meters)* arena. The IBOP consists of two parts: an individual dressage-test and a group presentation with up to three horses. Horses must show basic gaits as well as a number of tempo changes. Four-year-olds are required to do some leg-yields, five-year olds and older must show the shoulder in.

Part 1 - The Individual Test

Someone may call the test. This portion will take about ten minutes.

Part 2- As a Group

After the individual test, horses will come back in groups of up to three horses, grouped by age. The jury will be inside or next to one of the long sides of the ring. A ringmaster will give directions to the riders and the jury will evaluate the horses anew. Part 2 will take about five minutes per horse (ten minutes for two horses, fifteen for three, etc.).

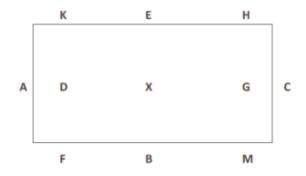
Horses are judged on their gaits: walk, trot and canter. In addition, the horse is judged on suppleness, posture and balance, ability to ride, manageability and talent as a dressage horse. The marks for walk, trot and canter count double in the final decision.

Scoring:

Walk (2x), trot (2x), canter (2x), suppleness, self-carriage and balance, rideability/workability and talent for dressage.

Maximum score is 100 points, passing score is 75 points.

A KWPN registered horse earning 75 points or more will receive the IBOP predicate. Generally, the IBOP is before the stud-book inspection and the IBOP will take the place of free movement.



IBOP Test (part 1)



Arena 20 m * 60 m

1	A C	Enter in working trot Track left
2	H-X-F	Change rein working trot
3	A	Serpentine with three loops
4	Between F and A	Working walk
5	K-X-M	Change rein medium walk
6	Between C and H	Working trot
7	E	20 m circle working trot; Before E working canter and continue canter left lead
8	В	20 m circle working canter, lengthening a few strides on the circle
9	Between C and H	Working trot
10	F-X-H	Change rein medium trot
11	B Before B	20 m circle working trot, allowing horse to stretch forward and downward Shorten reins
12	F	Transition to walk
13	K	Transition working trot
14	E	20 m circle working trot; before E working canter and continue canter right lead.
15	В	20 m circle canter right lead, lengthening a few strides on the circle
16	Between F and A	Working trot
17	K-X-M	Change rein in medium trot
18	Between K and A	Transition to working walk
19	A	Down center line
20	Between X and G	Halt and salute

Version 1; April 2021

DG Bar Cup

The DG Bar Cup

sponsored by DG Bar Ranch is a competition for young Dressage horses. Gaits, rideability, balance, rhythm, suppleness and the ability to collect and extend are evaluated as horses perform. Entrants may sign up for the IBOP or the DG Bar Cup, or both.

There will be a minimum of two judges.

Eligibility

Open to three, four and five/six and seven/eight-year-old KWPN horses. Tests for three-, four- and five/six-year old horses: Three- to six-year-old horses signed up for both the DG Bar Cup and Dressage IBOP, will be scored for Part 2 of the IBOP and the DG Bar Cup at the same time. This is not the case for seven/eight-year-old horses.

A ringmaster or reader will call the test. Up to three horses will be shown in the ring at the same time. The jury will ask the riders to show movements as outlined and evaluate the performance of horses and riders for about ten (10) minutes.

Horses are shown at the walk, trot and canter. Gaits will account for 60% of the total score with an additional 40% for self-carriage, suppleness, submission, ability collect and talent for dressage.

Ribbons through sixth place in each age group will be awarded at each keuring location. After the entire keuring tour is over, the top five horses scoring over 60% in each age group will be mailed a DG Bar Cup blanket. Additionally, cash awards (\$500 to the Champion, \$250 to the reserve) will be divided between the breeder and owner of the winning horses. Overall, Champions in each age group are honored at the awards dinner during the KWPN-NA Annual Meeting where they receive trophy and prizemoney.

Three-Year-Olds will be shown at the trot, canter and walk in that order.

· Canter on a 20-meter circle.

Four-Year-Olds will be shown at trot, canter and walk in that order.

- Trot: 20m circle in both directions. Leg yield both directions.
- Canter:20mcircle. Medium canter on the long side
- Walk: lengthening of the walk, stretching of the neck

Five/Six-Year-Olds will be shown at trot, canter and walk in that order.

- Shoulder in, two times in each direction for at least 20 meters.
- 12-15 meter circle with stretching of the neck.
- Special emphasis is given to transitions and a little more collection is expected.

Scoring

- 20 points per gait (walk, trot and canter)
- 10 points for self-carriage
- 10 points for suppleness
- 10 points for submission
- 10 points for talent

Test for Seven/Eight-Year Olds

Seven/Eight-Year-Olds will be shown in a developing horse style test.

Scoring

- 10 points for the walk
- 20 points each for the trot and canter
- · 20 points for ability to extend and collect
- 20 points for submission and rideability
- 10 points for self-carriage and suppleness



Dressage IBOP (Part II) and DG Bar Cup for 3-6 YO horses

Protocol for Ring Master/Reader

- •Be alert for directions from the judges
- •The judges sit on the middle of the long side or in the center
- •In executing all exercises, try to make sure all riders are finished before starting a new one. This is to allow the judges to look at all the riders and this will also avoid riders running into each other.
- •Bring to rider's attention to keep arena equally spaced.

Three Year Olds

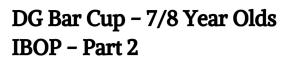
1	А	enter arena trot rising tracking left
2	F-X-H	Change rein across the diagonal
3	В	20m circle
4		On the 20m circle pick up working canter right lead
5	В	Straight along the rail
6		Between K & H Transition to the trot
7	M-X-K	Change rein across the diagonal
8	В	20m circle
9		On the 20m circle pick up working canter left lead
10	В	Straight along the rail
11	E	20m circle and transition to working trot
12		Still on the 20m circle allow the horse to stretch the neck
13		Still on the 20m circle transition to free walk
14		Pick up the reins, working walk
15		Stay in the arena until Jury gives remarks

Four Year Olds

1 A Enter arena trot sitting track left 2 F-M Extended trot, at the center of long side collect the trot for a formation strides then extend again 3 H-K Extended trot 4 A 12-15m circle 5 F-M Show 20m of shoulder in 6 H-K Show 20m of shoulder in 7 F-X-H Change rein across the diagonal 8 M - F Extended trot, at the center of long side collect the trot for a formation strides then extend again 9 K-H Extended trot 10 C 12-15m circle 11 M-F Show 20m of shoulder in 12 K-H Show 20m of shoulder in 13 C-B Pick up canter right lead 14 K-H Extended canter, at the center of the long side collect for a few strides then extend again 15 M-F Extended canter 16 E 12-15m circle 17 E-H Transition to trot 18 M-X-K Change rein across diagonal 19 A - B Canter left lead 20 H-K Extended canter 21 F-M Extended canter	
strides then extend again H-K Extended trot 1	
3 H-K Extended trot 4 A 12-15m circle 5 F-M Show 20m of shoulder in 6 H-K Show 20m of shoulder in 7 F-X-H Change rein across the diagonal 8 M - F Extended trot, at the center of long side collect the trot for a form of strides then extend again 9 K-H Extended trot 10 C 12-15m circle 11 M-F Show 20m of shoulder in 12 K-H Show 20m of shoulder in 13 C-B Pick up canter right lead 14 K-H Extended canter, at the center of the long side collect for a few strides then extend again 15 M-F Extended canter 16 E 12-15m circle 17 E-H Transition to trot 18 M-X-K Change rein across diagonal 19 A - B Canter left lead 20 H-K Extend canter, at the center of the long side collect for a few strides then extend again	few
4 A 12-15m circle 5 F-M Show 20m of shoulder in 6 H-K Show 20m of shoulder in 7 F-X-H Change rein across the diagonal 8 M – F Extended trot, at the center of long side collect the trot for a form strides then extend again 9 K-H Extended trot 10 C 12-15m circle 11 M-F Show 20m of shoulder in 12 K-H Show 20m of shoulder in 13 C-B Pick up canter right lead 14 K-H Extended canter, at the center of the long side collect for a few strides then extend again 15 M-F Extended canter 16 E 12-15m circle 17 E-H Transition to trot 18 M-X-K Change rein across diagonal 19 A - B Canter left lead 20 H-K Extend canter, at the center of the long side collect for a few strides then extend again	
5 F-M Show 20m of shoulder in 6 H-K Show 20m of shoulder in 7 F-X-H Change rein across the diagonal 8 M - F Extended trot, at the center of long side collect the trot for a form strides then extend again 9 K-H Extended trot 10 C 12-15m circle 11 M-F Show 20m of shoulder in 12 K-H Show 20m of shoulder in 13 C-B Pick up canter right lead 14 K-H Extended canter, at the center of the long side collect for a few strides then extend again 15 M-F Extended canter 16 E 12-15m circle 17 E-H Transition to trot 18 M-X-K Change rein across diagonal 19 A - B Canter left lead 20 H-K Extend canter, at the center of the long side collect for a few strides then extend again	
6 H-K Show 20m of shoulder in 7 F-X-H Change rein across the diagonal 8 M – F Extended trot, at the center of long side collect the trot for a form strides then extend again 9 K-H Extended trot 10 C 12-15m circle 11 M-F Show 20m of shoulder in 12 K-H Show 20m of shoulder in 13 C-B Pick up canter right lead 14 K-H Extended canter, at the center of the long side collect for a few strides then extend again 15 M-F Extended canter 16 E 12-15m circle 17 E-H Transition to trot 18 M-X-K Change rein across diagonal 19 A - B Canter left lead 20 H-K Extende canter, at the center of the long side collect for a few strides then extend again	
7 F-X-H Change rein across the diagonal 8 M – F Extended trot, at the center of long side collect the trot for a form strides then extend again 9 K-H Extended trot 10 C 12-15m circle 11 M-F Show 20m of shoulder in 12 K-H Show 20m of shoulder in 13 C-B Pick up canter right lead 14 K-H Extended canter, at the center of the long side collect for a few strides then extend again 15 M-F Extended canter 16 E 12-15m circle 17 E-H Transition to trot 18 M-X-K Change rein across diagonal 19 A - B Canter left lead 20 H-K Extende canter, at the center of the long side collect for a few strides then extend again	
8 M – F Extended trot, at the center of long side collect the trot for a for strides then extend again 9 K-H Extended trot 10 C 12-15m circle 11 M-F Show 20m of shoulder in 12 K-H Show 20m of shoulder in 13 C-B Pick up canter right lead 14 K-H Extend canter, at the center of the long side collect for a few strides then extend again 15 M-F Extended canter 16 E 12-15m circle 17 E-H Transition to trot 18 M-X-K Change rein across diagonal 19 A - B Canter left lead 20 H-K Extend canter, at the center of the long side collect for a few strides then extend again	
strides then extend again 9 K-H Extended trot 10 C 12-15m circle 11 M-F Show 20m of shoulder in 12 K-H Show 20m of shoulder in 13 C-B Pick up canter right lead 14 K-H Extend canter, at the center of the long side collect for a few strides then extend again 15 M-F Extended canter 16 E 12-15m circle 17 E-H Transition to trot 18 M-X-K Change rein across diagonal 19 A - B Canter left lead 20 H-K Extend canter, at the center of the long side collect for a few strides then extend again	
9 K-H Extended trot 10 C 12-15m circle 11 M-F Show 20m of shoulder in 12 K-H Show 20m of shoulder in 13 C-B Pick up canter right lead 14 K-H Extend canter, at the center of the long side collect for a few strides then extend again 15 M-F Extended canter 16 E 12-15m circle 17 E-H Transition to trot 18 M-X-K Change rein across diagonal 19 A - B Canter left lead 20 H-K Extend canter, at the center of the long side collect for a few strides then extend again	few
10 C 12-15m circle 11 M-F Show 20m of shoulder in 12 K-H Show 20m of shoulder in 13 C-B Pick up canter right lead 14 K-H Extend canter, at the center of the long side collect for a few strides then extend again 15 M-F Extended canter 16 E 12-15m circle 17 E-H Transition to trot 18 M-X-K Change rein across diagonal 19 A - B Canter left lead 20 H-K Extend canter, at the center of the long side collect for a few strides then extend again	
11 M-F Show 20m of shoulder in 12 K-H Show 20m of shoulder in 13 C-B Pick up canter right lead 14 K-H Extend canter, at the center of the long side collect for a few strides then extend again 15 M-F Extended canter 16 E 12-15m circle 17 E-H Transition to trot 18 M-X-K Change rein across diagonal 19 A - B Canter left lead 20 H-K Extend canter, at the center of the long side collect for a few strides then extend again	
12 K-H Show 20m of shoulder in 13 C-B Pick up canter right lead 14 K-H Extend canter, at the center of the long side collect for a few strides then extend again 15 M-F Extended canter 16 E 12-15m circle 17 E-H Transition to trot 18 M-X-K Change rein across diagonal 19 A - B Canter left lead 20 H-K Extend canter, at the center of the long side collect for a few strides then extend again	
13 C-B Pick up canter right lead 14 K-H Extend canter, at the center of the long side collect for a few strides then extend again 15 M-F Extended canter 16 E 12-15m circle 17 E-H Transition to trot 18 M-X-K Change rein across diagonal 19 A - B Canter left lead 20 H-K Extend canter, at the center of the long side collect for a few strides then extend again	
14 K-H Extend canter, at the center of the long side collect for a few strides then extend again 15 M-F Extended canter 16 E 12-15m circle 17 E-H Transition to trot 18 M-X-K Change rein across diagonal 19 A - B Canter left lead 20 H-K Extend canter, at the center of the long side collect for a few strides then extend again	
strides then extend again 15 M-F Extended canter 16 E 12-15m circle 17 E-H Transition to trot 18 M-X-K Change rein across diagonal 19 A - B Canter left lead 20 H-K Extend canter, at the center of the long side collect for a few strides then extend again	
15 M-F Extended canter 16 E 12-15m circle 17 E-H Transition to trot 18 M-X-K Change rein across diagonal 19 A - B Canter left lead 20 H-K Extend canter, at the center of the long side collect for a few strides then extend again	r
16 E 12-15m circle 17 E-H Transition to trot 18 M-X-K Change rein across diagonal 19 A - B Canter left lead 20 H-K Extend canter, at the center of the long side collect for a few strides then extend again	
17 E-H Transition to trot 18 M-X-K Change rein across diagonal 19 A - B Canter left lead 20 H-K Extend canter, at the center of the long side collect for a few strides then extend again	
18 M-X-K Change rein across diagonal 19 A - B Canter left lead 20 H-K Extend canter, at the center of the long side collect for a few strides then extend again	
19 A - B Canter left lead 20 H-K Extend canter, at the center of the long side collect for a few strides then extend again	
20 H-K Extend canter, at the center of the long side collect for a few strides then extend again	
strides then extend again	
_	r
21 E-M Extended center	
21 1-W Extended canter	
22 E 12-15 m Circle	
23 E-K Transition to trot	
24 B 20m circle allow the horse to stretch the neck	
25 Still on circle transition to extended walk	
26 Pick up the reins, medium walk	
27 Stay in the arena until Jury gives remarks	

Five/Six Year Olds

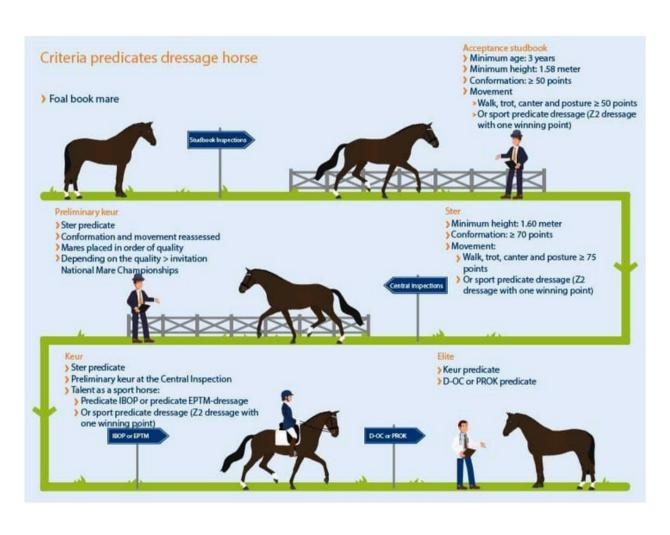
1	Α	Enter arena trot sitting track left
2	F-M	Extended trot, at the center of long side collect the trot for a few strides then
		extend again
3	H-K	Extended trot
4	Α	12-15m circle
5	F-M	Show 20m of shoulder in
6	H-K	Show 20m of shoulder in
7	F-X-H	Change rein across the diagonal
8	M – F	Extended trot, at the center of long side collect the trot for a few strides then
		extend again
9	K-H	Extended trot
10	С	12-15m circle
11	M-F	Show 20m of shoulder in
12	K-H	Show 20m of shoulder in
13	C-B	Pick up canter right lead
14	K-H	Extend canter, at the center of the long side collect for a few strides then
		extend again
15	M-F	Extended canter
16	E	12-15m circle
17	E-H	Transition to trot
18	M-X-K	Change rein across diagonal
19	A - B	Canter left lead
20	H-K	Extend canter, at the center of the long side collect for a few strides then
		extend again
21	F-M	Extended canter
22	E	12-15 m Circle
23	E-K	Transition to trot
24	В	20m circle allow the horse to stretch the neck
25		Still on circle transition to extended walk
26		Pick up the reins, medium walk
27		Stay in the arena until Jury gives remarks





Arena 20 m * 60 m

1	A - X	Enter, collected trot Halt and salute
2	С	Proceed collected trot, at C Track right
3	M – X - K	Change rein, medium trot
4	F-M	Shoulder-in, left
5	С	Down center line
6	G-F	Half pass - left
7	K - H	Shoulder in – right
8	С	Down center line
9	G - K	Half pass - right
10	F-X-H	Change rein, extended trot
11	С	Medium walk
12	M – X - K	Change rein, extended walk
13	х	Over X transition to collected walk (1/4 line to ¼ line) proceed in extended walk
14	K - A	Medium walk
15	A	Collected Canter, left lead
16	F – M	Extended canter
17	H-D	Half pass left
18	A	Track left
19	В	Before B, very collected canter, at B ¼ pirouette left
20	E	Pirouette left, proceed collected canter
21	F-X-H	Change rein, flying change of lead near X
22	M-D	Half pass right
23	Α	Track right
24	E	Before E, very collected canter, at E ¼ pirouette right
25	В	At B ¼ pirouette right, proceed collected canter
26	K – H	Extended canter
27	M – X - K	Change rein, flying change near X
28	A - X	At A, down cetner line, at X, Halt and salute



Jumper/Hunter Inspection

	Height	Conformation	JumpingGaits	Jumping Canter • reflexes • technique • Scope
Studbook	158	Minimum 50	Minimumaverage50) Minimumaverageof50
Ster	160	Minimum 70	Minimumaverage60	Minimumaverageof75

Horse are shown as described in "Studbook Inspection" on page 10.

Free Jumping Required

Free jumping will not be permitted for any horse participating in the IBOP. Horses not participating in the IBOP may free jump. Nursing mares are allowed to participate as long as the foal is not present in the arena (safely). Horses not free jumping may be accepted into the studbook based on conformation and movement but cannot receive a predicate. If the score is sufficient for ster and the horse later passes a jumping IBOP or has sufficient jumping sport results, they can receive further predicates.

Exemption from Free Jumping

A horse may be exempt from free jumping if the horse has:

- Passed a jumping IBOP or EPTM (NL only.)
- A sport predicate in jumping, eventing (jumping), or hunters.

There will be no upper beam score for jumping.

15 m

Jumping IBOP Course

Trot pole 4.4 m (20 ft) 4.5 trot poles 4.4 m (20 ft) 4.4 m (20 ft) 4.5 trot poles 5.4 m (20 ft) 6.4 m (20 ft) 7.7 portion 7.7 portion

Free Jumping

Free jumping is done in a fenced arena or in a cage within an arena. First judges evaluate the trot and the canter in both directions. Second the horse is directed through a line with three jumps built along a long side. The last jump is adjustable for distance. Poles must be a minimum of three meters in length. Jumps must have safety cups.

Only the jury has the right to move or change the jump height and distance.

- 1st jump cross bar; H70-80cm
- 2nd jump vertical; H80-100cm
- 3rd jump oxer; H 80–90,95– 100cm

The third jump is initially set up as a vertical and later expanded into an oxer, the height of which depends on the age of the horse in the ring. The maximum height of the oxer for three-year-olds is 1.20m with a maximum width of 1.00m. Horses are asked to jump the arrangement several times.

Keur Eligible

After the studbook inspection all ster mares return to the ring and will 1) walk around the ring as a group, 2) be shown in hand one at a time at the walk and trot, and 3) return as a group for results and commentary.

Keur

- Mare must have a keur conformation as a jumper or hunter and
- Minimum IBOP score of 75 or
- Minimum of 5 points at M level jumping (Level 5, 1.20m or 4') achieve the hunter sport predicate or 5 points at M Level eventing (training).

Jumping Equipment:

Flash, figure eight or dropped nosebands are allowed. Wraps, bell boots, and leg protection on hind legs are not allowed.

Jumper/Hunter IBOP

Jumper and Hunter horses jump the same course but are judged according to type.

Arena size: 20 x 40 meters for warmup and free jumping. 20 x 50 meters for jumping under saddle and showing of gaits.

One to three horses of the same age will be in the ring at one time. Horses will take turns jumping one line at a time as designated by the jury.

On the flat:

1) Enter at the trot and show the trot over ground poles in both directions. Include a change of direction and a few steps of extended trot; 2) show the canter in both directions with changes in tempo; 3) show the working walk and free walk after jumping under saddle.

Jumping - At the trot:

- trotting pole and X (vertical) 2x.
- Line of trot pole, X (vertical), oxer with one canter stride, oxer with three canterstrides.

minimum 20 m (65 feet)

Global Equine Sires Cup

Jumping - At the canter:

- Single X (vertical), height depends on age
- Single oxer (rising).

Free Jumping - For 3 and 4-year-olds. Under Saddle - For 5-8-year olds.

Scoring

The walk and trot are evaluated but not part of the final score. The following traits count in the evaluation: canter (x2), Reflexes (x2), technique (x2), scope, attitude, rideability/willingness and jumping talent.

Global Equine Sires Cup

A Free-Jumping Competition for 3 and 4-Year-Olds

Started in 2017, the GES Cup is a free jumping competition for horses three & four years old sponsored by Global Equine Sires.

<u>An Under Saddle Competition for 5-8-</u> Year Olds

Global Equine Sires has expanded the GES Cup to include horses going under saddle as well. Horses are evaluated on scope, carefulness, rideability, quickness, technique and willingness. The class is open to both jumper and hunter horses; however, all horses will be judged the same. Entrants may sign up for the Global Equine Sires Cup only or in combination with the studbook inspection class or IBOP. Horses that are signed up for the studbook inspection/IBOP and the GES Cup will be judged simultaneously for both classes.

Jump Heights and Spreads

GESCup

3-Year-olds: 3'9 height, max 3'9" spread (1.20m)0.80-1.15m 4-Year-olds: 4' to 4'3 height, max 4' to 4'3" spread (1.20-1.30m) 0.90-1.25m 5-8-Year-olds: See IBOP requirements on previous page

Prizes will be awarded at the next year's Annual Meeting or will be mailed at that time. Prizes include:

- Blankets to the owners of the 1st and 2nd place horse per age group over the entire Keuring tour (3YO,4 YO and 5-8YOs).
- Prize Money to the owners of the top four horses in free jumping as well as the top four horses under saddle over the entire Keuring tour regardless of age: 1st place: \$600, 2nd place: \$300, 3rd Place: \$200, 4th place: \$150.

Eligibility

Mares, geldings and stallions from all KWPN-NA books are eligible. There are no conformation requirements.

Jump Chute (Free Jumping)

Horses will jump an age-appropriate chute of up to three jumps. The jump chute will be the same as that used for the studbook inspection. Heights listed above are a guideline but are designed to be consistent with both the Young Horse Championship rules and those of the KWPN. Heights and spreads will be carefully adapted to Each horse according to their ability and willingness.

This class is designed for horses that have had experience and/or schooling in a jump chute. The following rules apply:

- Horses will be excused after three consecutive refusals.
- The first pass through the chute will have a complete set of jumps at a low level and be raised accordingly.
- The last pass through the chute will be set at the heights and width appropriate to each age group.

IBOP Course

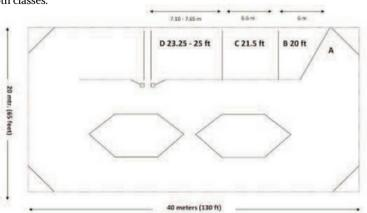
The under-saddle horses will be shown on the jumping IBOP course with age appropriate heights and spreads. If also entered in the jumping IBOP, both classes will be evaluated at the same time.

Scoring:

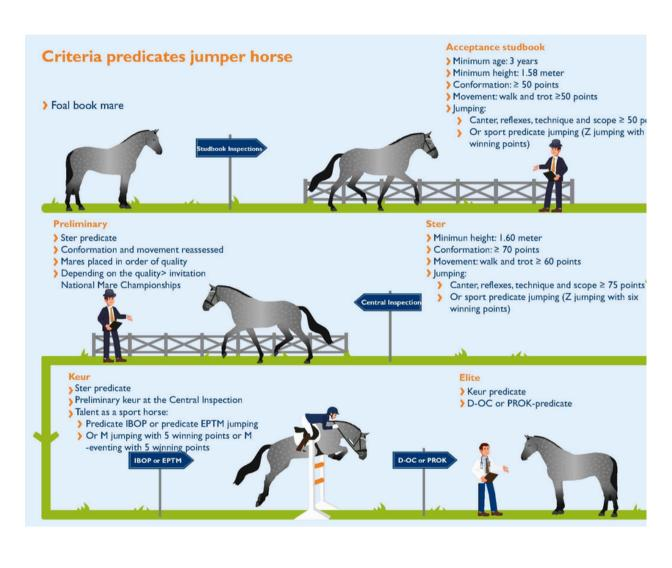
There will be a minimum of two judges. 3-4-year-old horses will be scored as follows:

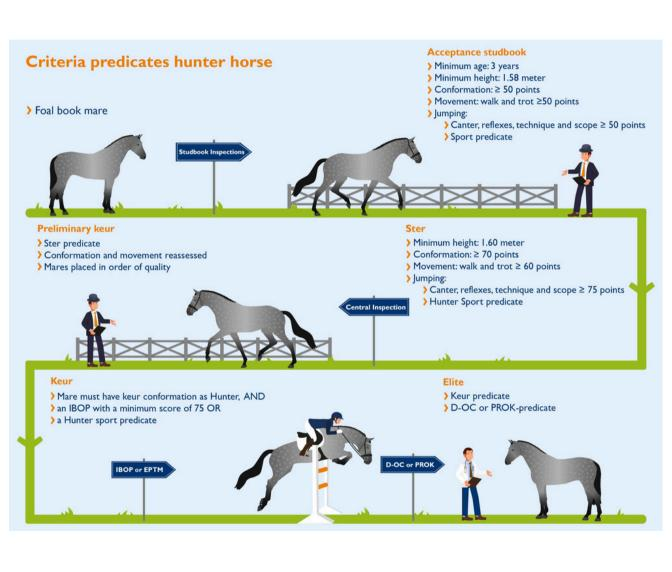
- Scope 30 points
- Carefulness 20 points
- Quickness 20 points
- Technique 20 points
- · Willingness 10 points

5-8-year-old horses will be scored on rideability as well.









Gelders Horse Inspection

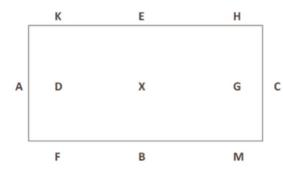
Upper Beam Movement Scoring					
	Height	Conformation	Movement	Overall	
Studbook	158	Minimum 50	Minimum 50	Minimum 140 points for conformation plus	
Ster	160	Minimum 70	Minimum 75	Movement or Jumping	

Gelders horses are evaluated on conformation, movement and free jumping (if desired). Versatility is a high priority.

- A) **Hard Surface** each horse is individually presented in-hand on the hard surface as follows:
- 1) stood up with left side facing the jury,
- 2) walked away and back in a straight line,
- 3) trotted away and back in a straight line,
- 4) stood up with right side facing the jury.
- B) Free Movement and Free Jumping each horse is individually presented in free movement/jumping and will be evaluated on the walk, trot and canter, as well as free jumping if desired. Free movement is required for all horses. Free-jumping is optional for mares and geldings but required for all stallions presented for approval.
- C) **Walk Around Horses** come back as a group for a walk around, presentation of ribbons and commentary from the jury.

Keur Eligible

Ster mares will come back for a keur eligibility conformation evaluation as described on pages 14 and 16.



Keur

- Mare must be keur eligible in the dressage breeding direction or be re-presented for conformation, and
- Mare must earn a minimum of 70 points in the under-saddle IBOP or 75 points in the harness IBOP, or
- Mare must earn a minimum of M+5 in jumping, dressage, eventing or harness sport.

Sport Predicate

 Minimum of M+5 in jumping, dressage, eventing or harness sport

IBOP Performance Tests

Owners have the option to show their horse in the under-saddle or the inharness IBOP. If shown under-saddle, the horse must do both a dressage and jumping test. Jumping is evaluated under saddle.

If the horse is presented for an inharness IBOP, then both the driving test and the skill test is required. The skill test consists of a track with seven obligatory passages that must be passed in order. The judge may ask the driver to do certain passages again.

Under Saddle

The under- saddle test includes both dressage and jumping. Horses performing the undersaddle test are judged on walk, trot, canter, posture, and suitability as a dressage horse. Jumping is scored on technique, carefulness, attitude, rideability and suitability as a jumper. The total possible score is 100 points and the horse needs 75 to pass.

Gelders Dressage Test

- Enter at A in working trot on the left rein.
- Between H and K a few strides of medium trot.
- H -X F change reinand transition to walk.
- 4. K H stretch the neck.
- C collect the reins and transition to trot.
- E -B -E 20 m circle and canteron the right lead 2 times and afterwards follow track.
- 7. On the short side transition to trot.
- 8. K M change rein.
- 9. B E B 20 m circle and canter on the left lead. The second circle a few strides medium canter, afterwards follow track.
- 10. On the short side transition to trot.
- C serpentine with three loops.
- 12. C circle 20m and stretching the neck, stay on the circle
- Out of stretching the neck transition to free walk and follow track.
- 14. End of test

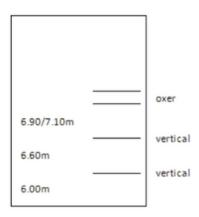
On request of the judges some parts of the test can be asked for again.

Jumping Test

During the jumping IBOP, the jumping under saddle needs to be judged according to the attached model. For three- and four-year-old horses the height of the jumps will be 80cm. By request of the judges or riders it can be heightened up to 115cm. For five years and older horses the minimum is 90cm, maximum is 125cm. The riders start the test by warming up over single jumps, after which they eventually jump the course.

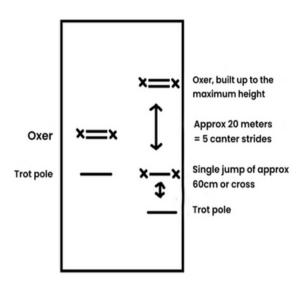
Driving Test

Horses that are presented in harness must do both the driving test and the skill test with cones. The skills test with cones has 7 numbered passages that must be passed in order to pass the IBOP. The skill test must be done TWICE in a row. The skill test can be driven in a canter or trot and the driver can use varying speeds in teh same test. The judges can ask the driver to do certain passages again. Horses are judged on the walk (x2), trot (x2), canter, self-carriage, willingness, maneuverability and overall picture in harness (x2). The total possible score is 100 points with 75 needed to pass. Both a regular driving test and a skill test are required. The skill test consists of a course with ten obligatory passages, nine cones and one obstacle.



The above line will be jumped both under saddle and free.

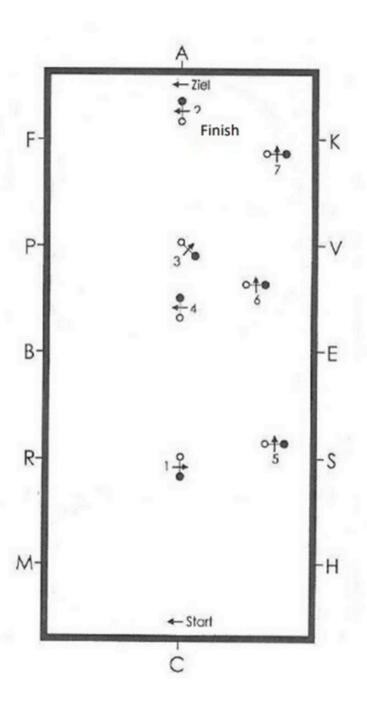
Jumping IBOP

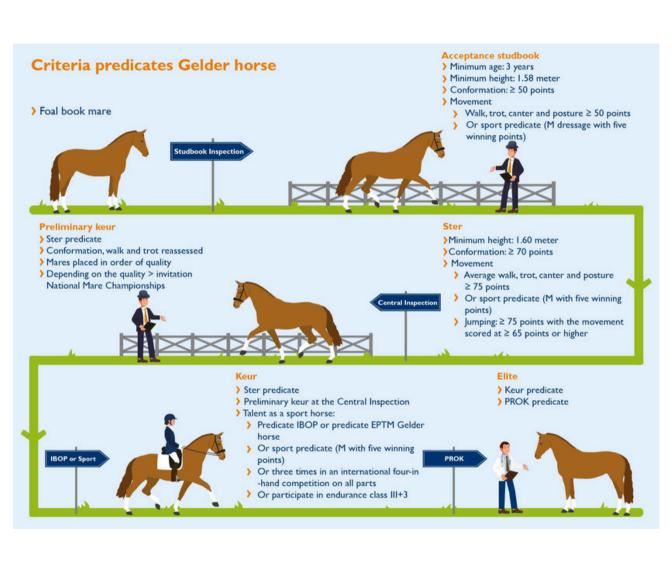


Gelders Driving Test

1	Α	Enter in working trot on the right hand			
2	С	Halt and Salute			
3		Between C and M Working Trot			
4	A-X-A	Large circle while letting the horse stretch			
		its neck, Shorten the reins before A, Change			
		reigns with some strides middle trot			
5	K-X-M	Change rein with some strides middle trot			
6	М	Working Trot			
7		Between C-H Walk			
8	E	Turn			
9	Χ	Halt 4 seconds, then working walk			
10	В	Go right			
11		Before A Working Trot			
12	E	Change leads by serpentine			
13		Between C-H Working canter left			
14	E	Large Circle			
15		Before A, Working trot			
16	F-X-H	Change reins with some strides, middle trot			
17		Between C-M Working canter right			
18	В	Large circle			
19		Before A Working trot			

Skill/Cones Test





	Height	Conformation	Movement
Studbook	158	Minimum 50	Minimum 50
Ster	160	Minimum 68	Minimum 68
			Minimum 140 Points Overall

The upper beam score for Harness horses consists of scores for conformation, movement, and general impression.

The scoring scale used for this purpose ranges from 40 to 100 points, marked in one-point increments.

Studbook and Ster

Horses are shown in-hand on a hard surface and then on the oval in the grass or sand. Horses are divided into groups of up to eight horses separated by age.

- A) Hard Surface Horses are presented individually in-hand on the hard surface.
- 1) stood up with left side facing the jury,
- 2) walked away and back in a straight line,
- 3) trotted away and back in a straight line,
- 4) stood up with the right side facing the jury.
- B) Movement After the evaluation on hard ground, horses are presented individually in-hand on the oval on grass or sand.
- C) Walk Around All horses will come back as a group for a walk around in the ring, presentation of premiums and comments on the horses from the inspection committee.

Keur Eligible

• Harness mares do not have "Keur eligible".

Keur Predicate

- Mares must have the Ster predicate.
- Talent as a sport horse:
- >Predicate IBOP
- >Or within 2 seasons earning ≥ 25 winning points*
- >Or predicate Sport earning ≥ 50 winning points*

^{*}Winning points can be achieved during the IBOP and the Fine Harness Cup.

Driving IBOP

(For mares, geldings and stallions, not presented for licensing)

Participating horses will need to complete the alternative IBOP twice on separate days.

To achieve the IBOP predicate they have to pass it twice with \geq 75 points.

If they do not pass the test the first day, they can still attempt the test the second day or within different keuring years.

Equipment:

- · Collar or harness.
- Normal size crupper.
- Shoes may be a maximum of 12 mm in thickness, 25 mm in width, and must be normally balanced.
- Four-wheel carriage, show cart preferred.
- The use of aids, like double shoes, tail elevator, check reins and ginger are forbidden.

Alternative IBOP

The alternative IBOP consists of 2 parts which are the Dressage test followed by the Show test.

The Dressage and Show test are driven individually and consecutively, with the inspection committee standing in the arena.

The inspection committee always has the right to deviate from the procedure and, if desired, to request additional procedures.

Dressage Test:

Enter in working trot on right lead
Once around, line up on the center line with the head towards the
grandstand/audience and salute
Inspection by the inspection committee
Start on the right lead in a working trot
After one round, change lead across the diagonal
Show more action in trot over the long side
Drive a large circle at the middle of the long side
Transition to a walk and change lead across the diagonal
Transition to working trot and drive a large circle at the middle of the long
side
Show more action in trot over the long side
Transition to walk
Line up on the Center Line

^{*}The Dressage test must be sufficient, and the inspection committee will announce if the horse will be admitted to the Show test or not

Show Test:

Start on right lead in show trot
After two rounds, change lead across the diagonal
After two rounds, line up on the centerline
The inspection committee announces the results
Round of honor in show trot on right lead, change lead across the
diagonal and leave the arena

Driving IBOP) For stallions presented for licensing)

After linear scoring stallions can be invited by the inspection committee to perform the alternative IBOP on the first day.

Depending on the results of the alternative IBOP stallions can be invited to perform the regular IBOP on the second day.

Equipment:

- · Collar or harness.
- · Normal size crupper.
- Shoes may be a maximum of 12mm in thickness, 25mm in width, and must be normally balanced.
- Four-wheel carriage, show cart preferred.
- The use of aids, like double shoes, tail elevator, check reins and ginger is forbidden.

Alternative IBOP on the first day (by invitation only)

The alternative IBOP consists of 2 parts which are the Dressage test followed by the Show test.

The Dressage and Show test is driven individually and consecutively, with the inspection committee standing in the arena.

The inspection committee always has the right to deviate from the procedure and, if desired, to request additional procedures.

Dressage Test:

Enter in working trot on right lead
Once around, line up on the center line with the head towards the
grandstand/audience and salute
Inspection by the inspection committee
Start on the right lead in a working trot
After one round, change lead across the diagonal
Show more action in trot over the long side
Drive a large circle at the middle of the long side
Transition to a walk and change lead across the diagonal
Transition to working trot and drive a large circle at the middle of the long
side
Show more action in trot over the long side
Transition to walk
Line up on the Center Line

^{*}The Dressage test must be sufficient, and the inspection committee will announce if the horse will be admitted to the Show test or not

Show Test:

Start on right lead in show trot
After two rounds, change lead across the diagonal
After two rounds, line up on the centerline
The inspection committee announces the results
Round of honor in show trot on right lead, change lead across the
diagonal and leave the arena

Regular IBOP on the second day (by invitation only)

The regular IBOP consists of 2 parts which are the Dressage test followed by the Show test.

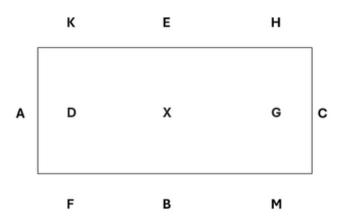
The dressage and show test are driven individually and consecutively, with the inspection committee standing in the arena.

The inspection committee always has the right to deviate from the procedure and, if desired, to request additional procedures.

Dressage Test:

Between A and K enter working trot on right lead
A - go down center line
X - halt and salute
Proceed working walk
C – track right and trot once around
After once around
Between M and F, more action
Between K and H more action
Between M and B, working walk
Between B and F, working trot
A - go down center line
X - halt, proceed working walk
G – half circle to the left and back to X
X – halt, Proceed Walk
A – track left and trot once around
After once around, A - large figure eight using entire arena
Between F and M, more action
Between H and K, more action
C – Working Walk
A – go down center line
X – halt and salute
*The dressage test must be sufficient, and the inspection committee will announce if the horse

^{*}The dressage test must be sufficient, and the inspection committee will announce if the horse will be admitted to the show test or not



Show Test:

Start on right lead in show trot
After two rounds, change lead across the diagonal
After two rounds, line up on the centerline
The inspection committee announces the results
Round of honor in show trot on right lead, change lead across the
diagonal and leave the arena

Judging the IBOP

Dressage test:

- •Walk Scope and suppleness
- •**Trot** Square, scope, suppleness and self-carriage
- •Maneuverability Correct posture during turns
- •Obedience Positive reaction to the aids and being able to stand still

Show Test:

- •Front (x2) Use of the head and neck, coming back in the front, self-carriage
- •**Self-carriage** Rising in the forehand and sitting in the hindquarter, relaxation in the topline, straightness and correct bending
- •Suspension Extended foreleg, engagement of the hindleg, moving with balance without having to develop speed
- •Action of the foreleg (x2) Action and scope
- •Use of the hindleg (x2) -Powerful engagement of the hindleg and bending of the joints
- •Enthusiasm Showing happiness and forward motion, eager to perform, relaxed use of tail and ears
- •General Impression The overall picture of a harness horse

The parts in the Show test will be rewarded with a score from 0-10 points, marked in half-point increments. Horses can earn a maximum of 100 points.

To pass an IBOP \geq 75 points must be achieved.

Winning points for Keur and / or Sport Predicate

Beginning in 2019, mares, geldings, Licensed and Approved Stallion Harness Horses will be able to begin accumulating winning points.

The horses will be able to achieve winning points during each IBOP as well as during each Fine Harness Cup. A horse will need to achieve ≥50 winning points to receive the Sport predicate.

In addition to pass the alternative IBOP twice for Ster mares to become Keur it's also possible for Ster mares to obtain the Keur predicate by winning points. In that case \geq 25 winning points must be achieved in 2 seasons or \geq 50 points in more seasons.

Any winning points previously earned in Holland will be transferable at half their value. For example, if a horse earned 50 points in Holland they would have 25 points here in North America.

To achieve points during the IBOP the total score must be at least 75 points. To achieve points during the Fine Harness Cup a minimum of 7½ points must be achieved which will be determined by the inspection committee following the competition.

IBOP scores earned in North America will count retroactively.

However, the Fine Harness Cup will not because point values were not previously set.

Fine Harness Cup: Sponsored by the Dutch Harness Show Association - DHSAA

Depending on the number of entrants, classes will be split between males and females. A cash prize TBD will be divided between

the Champion and Reserve Champion in each division. Coolers will be awarded to the Champion and Reserve Champion as well.

Horses will compete for the KWPN-NA/DHSAA Fine Harness Cup. Cash prizes will be awarded as well as coolers for Champion and Reserve Stallion and mare. Open to all horses, classes will be divided by gender and age, depending on the number of entries. Horses will go in both directions and be judged at the trot. Horses will be judged on performance, presence and quality and conformation.

The fine harness horse should be a light, refined horse with high action. The horse' energy should be directed toward elevation, self-carriage and free-moving action, showing animation rather than speed. The horse should exhibit flexion and extension of the foreleg and deeply flexing hocks for powerful propulsion of the hind leg. Equipment: A light harness, headstall with a Liverpool bit with 2 or 3 joints. Overcheck rains with an overcheck bit is the only aid allowed. The use of a crupper, no higher than 20 cm, is allowed. Harness must have blinkers and traces.

An extra shoe in the front hooves is allowed, total thickness not to exceed 35 mm. protective quarter boots are allowed on the front. An appropriate lightweight, four wheeled vehicle with bicycle type wheels and no top must be used. Martingales, curb bits, wraps, boots and taping of the hooves are not allowed. Drivers must wear a dark blue, gray or black suit with a tie and a black or gray bowler hat.



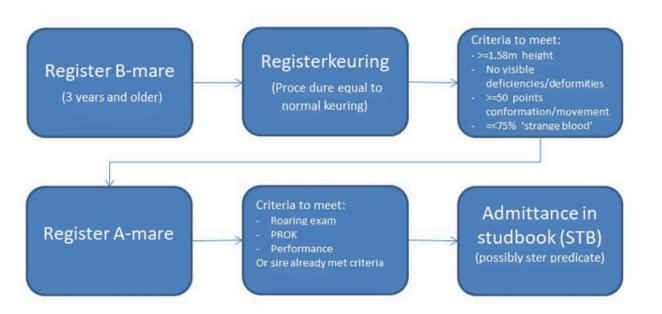
Note: As of 2015 newly licensed stallions must compete in the fine harness cup rather than the IBOP the year after licensing.

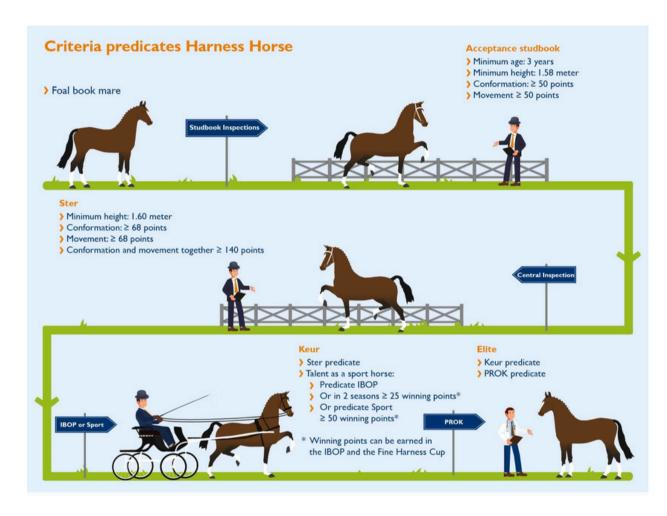
Register B Mares

Register B Mares

Because of the degree of inbreeding in the Harness Horse breeding direction is still a concern for the KWPN it is currently possible for Harness type Register B Mares are able to participate in a separate keuring class. If mares meet the requirements for studbook they will be transferred to Register A and must meet all requirements for Register A mares.

Note: Register B mares from stallions on the watch list or stallions that have lost their approval are NOT allowed to participate in the class.





Stallion Licensing and Approval Procedures

Stallions must demonstrate talent for a specific discipline, a good pedigree, and correct conformation that is both functional and attractive. Stallions must be healthy and strong so that owners can enjoy them for many years. Finally, they must be peoplefriendly and have a willing disposition with a clear desire to perform.

Pre-requisites

KWPN Foalbook or register A stallions and those registered with an erkend studbook are eligible to be presented for studbook licensing/approval within their breeding direction. Other stallions that fit within a particular breeding direction are also eligible (e.g., thoroughbred and Hackney).

Change in Breeding Direction

A breeding direction may be changed in consultation with the stallion committee or upon presentation of a sport record.

Physical Examination

The general physical and soundness evaluation must be completed by a veterinarian and mailed to the KWPN-NA office prior signing up for the advice keuring or for full approval.

Proof of Identification

Owners must be in possession of and present the original registration paper showing name, birth date, color and markings, possible chip number and fourgeneration pedigree.

Parentage

must be proven through DNA and on file with the KWPN-NA prior to entering the keuring.

Height

Stallions must be a minimum height of 160cm (approximately 15.3h). The jury will measure stallions at the keuring. Jury determination is binding.

Drug Testing

No drugs are allowed. Blood will be drawn from from all stallion approval candidates for testing. *Drug testing will be done at owners' expense*.

The Licensing Process

There are several components to the Licensing process:

1) Pedigree Evaluation

each year a stallion is physically presented, his pedigree must be submitted to the KWPN for evaluation by May of that year. The evaluation is good only for that year. Without the pedigree evaluation, the stallion is not allowed to enter the advice keuring or be presented for licensing.

Stallions must have a pedigree that the KWPN stallion committee feels will improve the breeding program. It should be accompanied by the most current data on the family that is available at that moment and should include information about performance, conformation and health criteria from the female line.

The pedigree evaluation is progressive. As new information about the family becomes available, the evaluation will be adjusted accordingly.

The stallion committee will give a written opinion about the pedigree. if the opinion is negative, it is still possible to present the stallion if the owner feels his performance is sufficient to overcome his pedigree.

Competition Requirements for Stallions Four and Older

The following is intended as a guideline only. (Level equivalencies are close but not exact.)

Dressage Leve	els		Jumper and	imper and Hunter Levels			
Age	Dutch	USA	Age	Dutch	U.S. Jumper Levels	U.S. Hunter Levels	
4 year olds	L	L1	4 year olds	B/L	Level 2/3; jumps to 1.10 m (3'6")	Pre green/First Year green	
5 year olds	М	L2	5 year olds	М	Level 5; Young Jumpers, jumps to 1.20 m (4'0")	Second Year green	
6 year olds	Z	L3	6 year olds	Z	Level 6; Young Jumpers, jumps to 1.30 m (4'3")	regular Working Hunter	
6/7 year olds	ZZ light	L4	7 year olds	ZZ+	Level 7; Young Jumpers, jumps 1.35/1.40 m (4'6")	regular Working Hunter	
7/8 year olds	ZZ heavy	Prix St. georges	8 and older	grand Prix	grand Prix		
9 and older	grand Prix	grand Prix					

2) Performance evaluation and requirements

Stallions three and older must show performance appropriate for their age and that positively sets them apart from their contemporaries. Stallions eight or older must have positively distinguished themselves from their contemporaries in sport, or their offspring must have done so. See competition requirements on previous page.

3) Linear Scoring

with values for conformation and free movement or jumping according to the breeding direction of the stallion.

4) The I.B.O.P. Riding Test

Stallions up to eight years old are required to perform an IBOP in their breeding direction unless they have shown grand Prix sport record. Stallions with a documented grand Prix record are excused from the IBOP portion of the keuring presentation.

- Riding Types:
- Dressage Type Dressage IBOP Jumper/Hunter Type-Jumping IBOP (includes free jumping for three and four-year-olds).
- Harness Type Driving IBOP
- Gelders Type Riding and Driving IBOP (Dressage, Jumping, and Driving)

5) Sport/Offspring Requirement

Stallions eight and older must have a successful competition record, be a proven sire of performance horses in his own breeding area or country or have a minimum of six offspring that can be found in the WBFSH rankings.

6) Veterinary Requirements

Stallions must meet the radiograph and endoscopy requirements as well as the Physical examination described earlier. There is a \$150 fee each for reading the endoscopy and radiograph examinations.

Veterinary requirements consist of:

- · General Physical Evaluation
- Endoscopic Evaluation (Protocol available online) Stallions must have a normal and well-functioning breathing apparatus. The examination must be recorded digitally per KWPN instructions, which must be sent to the KWPN-NA office to be forwarded to Holland for evaluation.
- Radiograph Evaluation (Protocol available online). Harness horses are required to undergo a 22-view radiographic examination. Riding Type Stallions are required to obtain an 8 view Navicular/DJD exam as well as a DNA Osteochondritis test, or D-OC. Radiographs may be taken any time after April 1st of the two-year-old year. Photos must be submitted to the KWPN-NA office by CD, Jump Drive or email within three months of the exam to be forwarded to Holland for evaluation. Any surgeries must be disclosed. The OC DNA test can be found on our website and submitted with hair samples.
- Semen Evaluation All stallions are required to undergo a semen and breeding soundness evaluation per KWPN specifications. A semen evaluation must be done in the year a horse is presented, regardless of any earlier evaluations. Semen needs to be of good, sufficient or moderate quality. The semen quality will be published in the stallion's report. Semen evaluations must consist of TWO ejaculations, an hour apart, and should be submitted on the Society for Theriogenology form to the KWPN-NA office to be forwarded to Holland for evaluation. The KWPN may request additional semen evaluations when deemed necessary.

Veterinary examinations are no longer required <u>BEFORE</u> the keuring. However, if a stallion is deemed acceptable, ALL vet work must be submitted to the KWPN-NA office within 30 days following the end of the <u>Keuring Tour</u>.

7) Performance Testing

to be approved, stallions must successfully complete either a 21-Day Performance test or a 5-Day Character test (for stallions that are or have competed at Grand Prix level).

Note: No test other than the KWPN Test will be accepted for stallion approval.
The KWPN does not accept any 100-day or 30-day Test held by any other registry in North America.

Competition after Approval

By age seven or eight stallions should be competing at Fourth Level Dressage, Level 7 or 8 (respectively) Jumping, regular Working Hunter or intermediate eventing.

After completion of the 21-Day Test, competition is desirable but not necessary.

Approved vs. Licensed

Approved stallions have successfully completed all KWPN requirements. Licensed stallions have successfully completed a keuring presentation, veterinary requirements and an IBOP.

Licensed stallions must still complete a KWPN performance test.

Click each form below to open the PDF Forms!

D-OC Information

D-OC Form

Endoscopic Evaluation Form PROK Evaluation Form

General Physical Evaluation Form

Semen Classifications					
Fertility Class	Motility	% Live Cells	% Normal Cells		
good	>2500	>70	>70		
Sufficient	2000-5000	50-70	50-70		
Moderate	1000-1999	30-49	30-49		
insufficient	<1000	<29	<29		

Stallion Approval Procedures

Names

Approved or erkend KWPN stallions have unique names. This may mean that if a particular name is already in use by another Approved or erkend stallion, the stallion might need to be renamed.

Outside Stallions will retain their original name and registration number.

Harness Stallions the circumstances for Harness stallions are somewhat unique in North America. Licensed stallions can only become Approved upon the successful completion of a performance test. Therefore, at this time, Harness stallions that are successfully presented at a keuring and successfully complete their veterinary requirements are not 'Approved' but are considered to be permanently 'Licensed.' To maintain Licensed status, Harness Stallions must be shown in the KWPN Fine Harness Cup the year after being licensed. Stallions that have competed at the highest (honors) level of harness sport may be excused from this in-harness presentation requirement. The KWPN has the authority to excuse a stallion from this presentation or ask for further performance.

Outside (or foreign) Stallions - outside stallions are stallions from an erkend studbook (European Warm-blood, thoroughbred or Hackney) and are considered to be "improvement sires." As such they must offer something to the breeding program that is not readily available. This may include particular bloodlines or an impressive international sport record. A copy of registration papers, a four-generation pedigree and sport/racing records must be sent to the KWPN-NA office for evaluation by the KWPN. Parentage must be proven through DNA. To become KWPN approved, outside stallions must undergo the same inspection and requirements as KWPN stallions.

Advice Keuring for Stallions Two and Older

Stallions two and older may participate in an advice keuring, Stallions will be linear scored and receive a written evaluation. When signing up the owner must submit:

- All Stallions: A pedigree and any pertinent family information available at that time for evaluation.
- Stallions four and older: the above information plus information on the stallion's own performance.

The stallion must participate in a physical stallion presentation including:

- an evaluation on the hard surface as described in the 'In-Hand Presentation on the Hard Surface.'
- An evaluation of free movement and/or free jumping as described in 'Free Movement and Free Jumping.'

As the name implies, the advice keuring is to give stallion owners advice on a possible future of the stallion within the KWPN breeding program; there are no rights or implied promises connected to the out- come of the advice keuring.

First Round for Stallions Three and Older

This class is open to stallions that:

- turn three during the keuring year; or
- are four or older and have shown distinctive performance appropriate for their age that positively sets them apart from their age group; or
- are eight or older and have positively distinguished themselves at higher levels of sport or that have offspring that are positively distinguishing themselves from their age group. and
- have a pedigree that the stallion committee feels is of sufficient interest to be accepted into the selection process. The pedigree evaluation will be based on family and expectation values available at that moment. and

The stallion must participate in a physical stallion presentation including:

- An evaluation of the horse on the hard surface as described in the 'In-Hand Presentation on the Hard Surface'.
- An evaluation of free movement and/or free jumping as described in 'Free Movement and Free Jumping.'

On rare occasions – if the KWPN Stallion Selection Committees feel that a particular stallion offers something special to the breeding program that is not other- wise available – the KWPN may allow a register B stallion or a stallion from a non-erkend studbook to be inspected for approval.

This is on a case-by-case basis! The same timeline as for other stallions applies.

The evaluation of stallions in the context of stallion selections and the status of stallions in North America takes place under the guidance of and is subject to the directives by the KWPN Stallion Selection Committees.

The stallion evaluation committee will give a score according to the keuring standards, on a scale from 40 to 100 in five-point increments for conformation and movement or jumping characteristics. If the stallion receives a minimum of 70 points for conformation and a minimum of 75 points for free movement or free jumping, he may continue on to the Second round at that same keuring.

Second Round for Stallions Three and Older

The Under-Saddle Presentation

- Stallions between the ages three through seven that have passed the First round will be invited to perform the IBOP in the same breeding direction. Stallions will be scored according to the keuring standards for the IBOP where 75 is a passing score, but not necessarily sufficient for approval. The keuring jury will forward all information to the KWPN stallion committee, which will decide on how to proceed; or
- in general, stallions eight or older that have passed the First round and have a grand Prix sport record will be shown 'freestyle' under saddle. At the discretion of the stallion committee, a stallion with a grand Prix sport record, or a stallion that has a number of offspring successful in sport do not have to be shown under saddle. the jury will forward all information to the KWPN stallion committee, which will decide whether a stallion will be invited to take part in a 5-Day Performance test.

Equipment:

Riding/Gelders stallions are presented under saddle with simple, smoothmouthed snaffle, with a flash, figure eight or dropped nosebands with no more than two joints (metal or rubber) and a saddle with fitted saddle pad. Martingales, auxiliary reins or other gadgets are not allowed.

Tendon protection (splint boot) is allowed on forelegs. The evaluation committee has the power to make changes to tack. The rider must wear competition attire.

Harness/Gelders stallions are presented in harness with a normal size crupper, normal sized and balanced shoes in front of a four-wheel carriage (preferably a show carriage). See "Driving IBOP" for particulars.

Offspring and Dam Evaluation Evaluation of Stallion's Offspring

If a stallion is presented that has already sired ten or more registered offspring in North America or elsewhere, the stallion committee may ask to evaluate a minimum of ten offspring and incorporate the result in making decisions regarding approval.

Evaluation of Stallion's Dam

Before selection to a performance test, a conformation report of the mother must be available. This includes complete linear scoring with values for conformation and movement. If the mother has previously undergone a conformation evaluation, those results will be used. If the mother has not previously been evaluated, her conformation will be evaluated during a regular keuring. If the mother is in North America, the regular North American jury will do the evaluation. If the mother is elsewhere, the evaluation will be handled accordingly. If the mother is deceased, as much family data as is possible will be used.

Timeline for Stallion Approval Process

- Declaration of intent to present stallions for advice keuring or approval must be in the KWPN-NA office by April 15th. The declaration must be accompanied by pedigree and possible sport information (including that of close relations) that is as complete as possible. The information will be sent to the KWPN Stallion Committee for evaluation.
- Owners will be informed of the KWPN Stallion Committee decision regarding the pedigree by the KWPN-NA office. Owners must then decide whether or not to proceed with the inspection.
- The stallion must be presented the year the pedigree evaluation is done.
 The pedigree evaluation is good for one year only and must be done each year a stallion is presented.
- If proceeding, all veterinary procedures must be completed and sent to the KWPN-NA 30 days after the close of the Keuring Tour
- Results of the veterinary evaluations will be returned to KWPN-NA office, which will relay the information to the stallion owners.
- Owners must formally sign up their stallion for the Stallion Approval class by July 31st (regardless of keuring deadline dates!).



Stallion Approval Inspection

Licensed Status

After being selected for a performance test, the stallion will be considered 'Licensed', a status equal to a stallion selected for the performance test in Holland (aangewezen). Licensed stallions are required to participate in the performance test they are appointed to unless a special dispensation is applied for and granted by the KWPN.

In general, offspring by a Licensed stallion receive register A papers. Foals may be upgraded upon approval of the stallion.

Performance Testing

Either the year after becoming 'Licensed', or at age five, a stallion must be presented at the assigned stallion-testing facility for his performance test. The start and ending of the test will coincide with the start and ending of the KWPN keuring tour.

Stallions must be a minimum of five and a maximum of eight years of age to participate in the 21-Day test. Stallions are required to participate in the performance test they are appointed to unless a special dispensation is applied for and granted by the KWPN stallion committee. At this time there is no performance test in place for Harness stallions.

21-Day Test the goal of the 21-Day test is to study and determine the natural talent of tested stallions. Testing will occur at a completely independent facility where stallions are completely cared for and trained by officials appointed by the KWPN-NA. The stallion will be trained and ridden by riders/staff of the facility for 21 days. The owner cannot be present at the test facility between dropping off the stallion and the final exam. The Keuring Jury and a delegation of the KWPN stallion committee will evaluate the stallions at the start and finish of the test.

On the final day, professional riders will test the stallion and then advise the stallion committee of their findings. During the test, stall behavior will also be evaluated. Potentially observed vices will be recorded and reported.

After completing the 21-Day-test, the KWPN stallion committee will decide whether or not to approve the stallion.

5-Day Character Evaluation Stallions that are competing or have competed at grand Prix or equivalent level must attend a 5-Day Character evaluation. The goal of the 5-Day test is to study stall behavior and any potential vices of the stallions. Testing will occur at a completely independent facility where officials appointed by the KWPN-NA will care for stallions the stallions will be evaluated at the end of the test by the Keuring Jury and a delegation from the KWPN stallion committee. These stallions may be accompanied by their own grooms.

After completing the 5-Day test, the KWPN stallion committee will decide whether to approve the stallion or not.

Requirements after Approval

To retain approved status, a stallion's offspring must meet certain requirements at certain times during his breeding career. If, at those times, a stallion's offspring do not meet the standards set by the KWPN, the stallion may be put on the watchlist or disapproved. Offspring will be evaluated at the following intervals:

- A stallion is required to present a minimum of ten* offspring at the dam's side for foal inspection within two years of the date of approval.
 Foals will preferably be shown at a single keuring, but multiple locations are allowed.
- A stallion is required to present ten* offspring (aged three to five years old) at studbook inspections by the time the oldest offspring are five years old.

• Sport results of ten* offspring (five to eleven years old) must be submitted by the time the oldest offspring are eleven years old.

If a stallion cannot not meet the above requirements, the owner can apply for a one-year extension. An extension will be granted only if the KWPN stallion committee sees potential in the stallion and the owner has an acceptable reason (e.g. veterinary) as to why the stallion did not meet his requirements.

After successfully completing all the previously stated requirements, a stallion will have met all the approval criteria and may be permanently approved.

Due to the limited number of breedings in North America, the number of offspring from <u>Harness</u> <u>Stallions</u> required at the designated intervals is five rather than ten.

Keuring Awards for Horses

Global Equine Sires Cup

Sponsored by Global Equine Sires, this is a free-jumping competition for horses three & four years of age and under saddle for horses 5 through 8.

DG Bar Cup

Sponsored by Dg Bar ranch, this is a dressage competition for three-, four-, five/six- and seven/eight-year-old horses.

Iron Spring Farm Keuring Championships

Sponsored by iron Spring Farm, these awards distribute \$7,500 in prize money to North American breeders.

Top Fives

Each year the KWPN-NA recognizes the top five horses in premium grading, studbook inspection and performance classes

Gert van der Veen Award

For the high scoring mare in a studbook inspection in each Breeding Direction.

35